Pauluhn™ Apex linear LED luminaires are designed to replace fluorescent T12, T8 and T5HO luminaires in hose down, food processing and corrosive environments. Three models of the Apex are available, from 13,000 to 25,000 lumens.

Model	Typical lumens (Type V)	Watts	Lumens per watt	Equivalent fluorescent luminaire
APX13L	13,000	122	106	3-lamp T5H0
APX17L	17,000	144	118	4-lamp T5H0
APX25L	25,000	217	115	6-lamp T5HO

# 13L/17L

## **Applications:**

- · Food and beverage processing facilities
- · Pharmaceutical processing facilities
- · High pressure wash down and corrosive environments
- · Agriculture storage and processing

#### Features:

- High efficacy 100+ LPW
- · Angled light fixture for debris shedding
- Surface mount, cable mount and threaded rod mount
- Replaces up to 4 foot 6-lamp T5HO
- Operating temperature: -40°C to +55°C

  ■
- 1,500 PSI hose down tested
- Minimum 60,000 hour LED and driver life at 40°C ambient
- · Through feed design for multiple fixture wiring
- 5000K, 80 CRI
- 5 year fixture warranty

## **Certifications and compliances:**

- Type 4X, IP66
- UL standards: UL1598, UL8750
- CSA 22.2 No. 250
- NSF Splash Zone

## Standard materials:

- Housing Type 6061 aluminum
- · Lens polycarbonate; diffused polycarbonate (optional)

## Standard finish:

• Paint - epoxy powder coat

## Mounting options (ordered separately):

- Surface/swivel mount
- Cable/chain mount

## **Electrical ratings:**

	APX13L	APX17L	APX25L
Voltage range, VAC	120-277 VAC; 347-480 VAC		
Frequency	50/60 Hz		
Input power (watts)	122	144	217
Input amps at 120-277 VAC	0.26 - 1.03	0.31 - 1.20	0.46 - 1.78
Voltage range, VDC	127-250 VDC (UNV1 model only)		
Power factor	>0.90		
Total harmonic distortion (THD)	<20%		
Nominal lumens	13,790	16,680	24,679

### **Drivers:**

Option	APX13L-APX25L
/UNV1	120-277 VAC, 50/60 Hz; 127-250 VDC, 50/60 Hz
/UNV34	347-480 VAC, 50/60 Hz

## Weights:

Model	Lbs.	Kg.
APX13L	23.41	10.61
APX17L	23.41	10.61
APY25I	21.29	1/1 10

### **Photometrics:**

 Complete photometrics can be found at www.crouse-hinds.com/ photometrics

BAPX25L model is 50°C maximum ambient operating temperature.

## Pauluhn Apex LED **luminaires**

**UL** Listed **CSA** Certified Type 4X; IP66

Rugged high bay solutions. Pauluhn Apex LED luminaires are engineered to provide maintenance-free performance, while delivering long life and high lumen output for food and beverage applications.



### Innovative design for demanding applications:


- Angled light fixture mitigates debris build-up
- Robust design withstands high pressure wash down, and food rated paint maintains safety

### Improved performance and reduced costs:

- 100+ lumens per watt provides highly efficient lighting
- Rated life is up to 60,000 hours of maintenance-free and safe operation

#### Easily customized for application-specific performance:

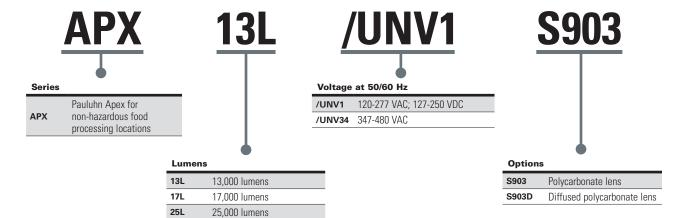
- Versatile mounting options with a through feed design for simplified multiple fixture
- · Dimmable and occupancy sensor configurations available to reduce energy consumption





## Ordering information:

Part number example APX13L/UNV1 S903



## Accessories (ordered separately):

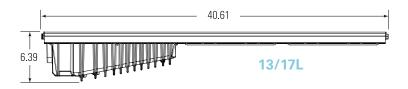
Description	Cat. #
Jack chain/aircraft cable bracket	APX1093MTK
Adjustable surface mount bracket	APX1097MTK
• 3 ft. #16/3 cord (WP163SR-3)	WP163SR-3
Change suffix '3' for longer cord	
Quick disconnect receptacle (WP003MR)	Ω
Cord assembly; molded plug and 6 ft. of #16/3 of (WP163FP)	
Change suffix '6' for longer cord	

## **Dimensions (in inches):**





13L - 25L

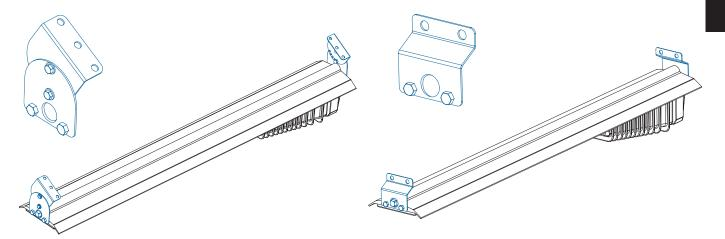




# Pauluhn Apex LED **luminaires**

**UL** Listed **CSA** Certified Type 4X; IP66

## **Mounting options:**



## Adjustable surface mount

### APX1097MTK

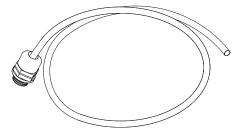
Standard adjustable surface mounting kit includes: • (2) 304 SS brackets and 316 SS mounting hardware

#### Chain mount

### APX1093MTK

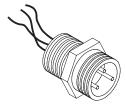
Standard jack chain/aircraft cable mounting kit includes: • (2) 304 SS brackets and 316 SS mounting hardware

## **Accessories:**



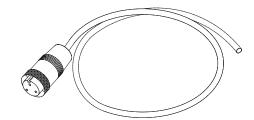
## WP163SR-6

Cord assembly Strain relief connector and 6 feet of #16/3 cable. If longer cable is required, change '6' suffix to length needed.



## WP003MR

Quick disconnect receptacle Required when WP163-6 cord assembly is used.



## **WP163FP**

Cord assembly Molded plug and 6 feet of #16/3 cable. If longer cable is required, change '6' suffix to length needed.

